Clear Ink

Using clear ink will enhance your design


Clear ink will give a more beautiful glossy finish to realize highly value-added enhanced design. By outputting clear ink and color ink at the same time, the productivity will not be affected during printing. Our new technology "MCC*" has cleared off the surface dust contamination on the installation site when using clear ink. *MCC = Mimaki Clear Control

A glossy touch can be added with clear ink even on a part of an image as well as entirely on the whole surface.

Printing with a partial glossy touch

Using clear ink partially will add a highly appealing glossy touch on your print. Partial glossy printing will make food look nuch fresher and add an extra touch of class to your prin





Glossy printing on the whole surface

Using clear ink entirely will make your print exclusively luxurious. Glossy printing on the whole surface opens the door to really appealing sign and graphic making.

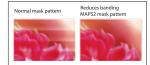




High Quality Print

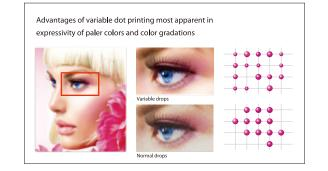
MAPS2: Mask pattern that works to effectively reduce banding

MAPS2(*) is equipped to effectively curb banding. Printing applies ink while controlling the dot density to add a gradational tone effect, which works to make banding less visible. The normal mask pattern is also available, so you can select an optimal pattern that matches with the particular material and application. *MAPS2 = Mimaki Advanced Pass System



Smooth and beautiful color gradations are made available by Mimaki's original head control technology

Variable drops function provides 3 different drop sizes at once. It produces smooth and natural gradation, without granular appearance even in the 4-color mode.



The perfect UV ink for each material and application

Various UV-curable ink types to satisfy a wide range of application needs A user can choose an optimum ink depending on materials.

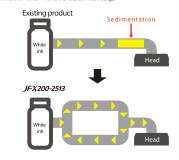
Type	Rigid UV-curable ink		Stretchable UV-curable ink					
Product name	LH-100	LUS-120	LUS-150	LUS-200	LUS-350			
	© 🛛 Y 🕲 🤍 🛛 🖻	© 🛯 Y 🖉 🖉 🛛	C 🔕 Y 🔇 🖬 🕬 🕲 🖻	© 🔕 Y 🕲 🤍	0 0 Y 6 00			
Color	*Compatible primer: PR-100 or PR-200		*Compatible clear ink (Cl): LH-100 ink (Clear) Compatible primer: PR-100 or PR-200					
	The LH-100 ink has a high scratch/chemical resistance and an accurate color reproducibility. This ink is suitable for rigid materials.	The LUS-120 ink has 170% stretchability after curing. Its ink film is very flexible and will not crack during post print processes.	The LUS-150 ink has 150% stretchability after curing and will not crack during post print processes. This ink is compatible with a wide range of materials and has a low degree of tackiness.	The LUS-200 ink has 200% stretchability after curing. The ink film retains the print quality, and will not crack even when printed materials are bent or stretched during post-print processes.	After curing, the LUS-350 ink can stretch up to 350% when heated to between 120 and 200°C. The ink restores its rigidity after cooling to room temperature, while maintaining its molded shape and durability.			

tional kit – OPT-J0393:PR100/200KJT FOR JFX200 – is required for using a primer (PR-100/PR-200) ability of each stretchable ink may vary depending on materials, please test on act

Easy Maintenance

MCT: Mimaki Circulation Technology for White Ink

MCT to effectively avoid the settling of white pigment in the ink lines by regularly circulating white ink is standard equipment. It prevents any print troubles and enables stable output from the startup time. In addition, MCT contributes to reduction of ink waste, thereby supporting environmentally and economically friendly applications. *MCT works only with white ink. (MCT = Mimaki Circulation Technology)



Nozzle Recovery Function for continuous operation

When print troubles occurred due to clogged nozzle and even the nozzle cleaning does not work, the conventional printer have to stop printing and wait for the arrival of service person. With Nozzle Recovery Function, the continuous printing is possible by recovering the image quality without slowing down the speed even if a nozzle is removed or taken offline.

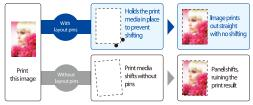


arrives

Easy Operations

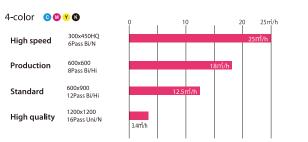
Layout pins for exact positioning

Users previously had to be extremely diligent in lining up the position of print media when placing it on the flatbed of the printer to ensure that the media is not tilted compared to the print surface and that the origin is centered correctly. This printer is now equipped with layout pins and a scale designed to help resolve these issues. The layout pins work to secure the print media in place to prevent it from shifting and the scale used to check the position of the print media before printer settings are made, allowing images to be printed without shifting.





Print Speed



Specifications

specific			Supplies			
		Specifications	ltem	Color	Item No.	Remarks
Item JFX200-2513		LH-100	Cyan	LH100-C-BA		
Head		On-demand Piezo head (Array of 2 heads stagger)		Magenta	LH100-M-BA	
Diagram resolution		300, 450, 600, 900, 1,200dpi		Yellow	LH100-Y -BA	_
	-	Rigid UV curable ink: LH-100		Black	LH100-K -BA	
	Туре	Stretchable UV curable ink: LUS-120, LUS-150, LUS-200 and LUS-350		White	LH100-W-BA	
nk	Ink supply system	Supplied from 1-liter bottles for each color		Clear	LH100-CL-BA	
	Ink circulation system ^{*1}	White ink circulation using Mimaki Circulation Technology (MCT)	LUS-120	Cyan	LUS12-C-BA	
1aximum dia	agram dimensions (W×D)	2,500 × 1,300 mm		Magenta	LUS12-M-BA	
	Dimensions (W×D)	2,500 × 1,300 mm		Yellow	LUS12-Y -BA	
ledia	Height	50 mm		Black	LUS12-K-BA	
	Weight	50 kg/m (10.2 lb./ft2), non concentrated load		White	LUS12-W-BA	
Aedia fixatio	on method	Absorption fixed through use of a vacuum		Clear	LUS12-CL-BA	_
[Number of	2 partitions (X-axis direction)	LUS-150	Cyan	LUS15-C-BA	
	vacuuming area			Magenta	LUS15-M-BA	
lange	Absolute accuracy	± 0.3 mm (± 0.01 in.) or $\pm 0.3\%$ of the specified range, whichever is larger		Yellow	LUS15-Y-BA	
accuracy Reproducibility UV device Standard service life ⁻²		±0.2 mm (± 0.008 in.) or ±0.1% of the specified range, whichever is larger LED-UV system		Black	LUS15-K-BA	Ink Package: 1L botttle
				Light Cyan	LUS15-LC-BA	
		Over 5,000 hours		Light Magenta	LUS15-LM-BA	
Interface		USB2.0		White	LUS15-W-BA	
Certifications		VCCI class A, CE Marking, CB Report, UL (U.S. safety organization), RoHS directive, UL 60950-1, FCC class A	LUS-200	Cyan	LUS20-C-BA	
nput power	supply	Single phase, 200 V AC-240 V AC, 50 Hz/60 Hz, up to 12 A		Magenta	LUS20-M-BA	
Power consu		Up to 2.88 kVA		Yellow	LUS20-Y -BA	
	Temperature	15°C-30°C (59°F-86°F)		Black	LUS20-K -BA	
	Relative humidity	35%-65% RH		White	LUS20-W-BA	
		0378-03781111	LUS-350	Cyan	LUS35-C-BA	_
nsta ll ation nvironment	Accuracy maintained temperature	18°C-25°C (64.4°F-77°F)		Magenta	LUS35-M-BA	_
	Temperature gradient	Up to ±10°C/h (±18F/h)		Yellow	LUS35-Y -BA	_
	Dust	Similar to standard office environments		Black	LUS35-K -BA	_
nstall Dime	nsions (W×D×H)	4.400×2.250×1.250 mm (173.2×88.5×49.2")		White	LUS35-W-BA	_
Assembled Dimensions (W×D×H)		4,400×2,450×1,250 mm (173.2×96.4×49.2")		Clear	LUS35-CL-BA	
Weight		650 kg	Primer	PR-100	PR100-Z-BA	
	nly with white ink.			PR-200	PR200-Z-BA	
		mates and do not guarantee the operation.	Tungsten re needle for id		SPA-0208	4 pieces
Software			Air filter kit		SPA-0211	10 sets



Inks and substrates:

As physical properties of ink (adhesion, weather resistance etc.) are different depending on media, please be sure to have a print test in advance. •Depending on the application, primers, other surface treatment or surface protection such as lamination may be necessary.

A Safety notice:

This product is equipped with UV irradiation equipment Please pay attention to the following notes in order to use safely.

Do not look directly into the UV light source nor place your hand, or expose your skin directly to the UV light source. •Depending upon print mode, there might occur some VOC emittance from printed parts not yet cured and hardener In addition, please be sure to read the instructions and guidelines of the manual carefully to follow.

•Some of the samples in this catalog are artificial renderings. •Specifications, design and dimensions stated in this catalog may be subject to change without notice (for technical improvements, etc). • The corporate names and merchandise names written on this catalog are the trademark or registered trademark of the respective corporations. Inkjet printers print using extremely fine dots, so colors may very slightly vary after replacement of the printing heads. Also note that if using multiple printer units, colors could vary slightly from one unit to other unit due to slight individual differences. The specifications described in this catalog are as of August 2022.

Мітакі	MIMAKI ENGINEERING CO., LTD
mimaki.com	2182-3 Shigeno-Otsu, Tomi-city, Nagano 389-0512, Japan TEL:+81-268-64-2281

	IIa		,,,,,			
a ·						

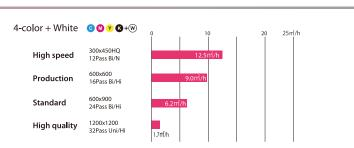
2182-3 Shigeno-Otsu, Tomi-city, Nagar	10
TEL:+81-268-64-2281	

Mimaki Global Network

SA	MIMAKI USA, INC.	
razil	MIMAKI BRASIL COMERCIO E IMPORTACAO LTDA	
dia	MIMAKI INDIA PRIVATE LIMITED	
aiwan	MIMAKI ENGINEERING (TAIWAN) CO.,LTD.	
inganore	MIMAKI SINGAPORE PTE, LTD,	

Europe	MIMAKI EUROPE B.
Indonesia	PT. MIMAKI INDONE
Australia	MIMAKI AUSTRALIA
China	SHANGHAI MIMAKI
Thailand	MIMAKI (THAILAND)





Supplies


Stretchability of flexible ink may vary depending on materials, please have an prior test print
 LH-100, LUS-120, LUS-150 and LUS-200 are GREENGUARD Gold certification ink.

Optional Accessories

Item No.	Remarks
OPT-J0342	Static eliminator kit
OPT-J0216	Three-phase, 200 V-240 V, 30 A, 3.4 kW
OPT-J0217	Single-phase, 200 V-240 V, 30 A, 1.9 kW
OPT-J0232	Three-phase, 380 V-480 V, 20 A, 3.4 kW
OPT-J0348	Necessary kit for connecting an optional vacuum unit.
OPT-J0393	Necessary kit for using a primer (PR-100/PR-200)
	OPT-J0342 OPT-J0216 OPT-J0217 OPT-J0232 OPT-J0348

If the vacuum unit that comes with the printer does not have enough suction power, please use an optional vacuum unit When installing the optional vacuum unit, an optional blower connector kit (OPT-J0348) is also required to connect the vacuum unit to the p

Vacuum units also require their own power supply line separate from that for the printer itself.



For INDUSTRIAL PRODUCTS

Large Format UV LED Flatbed Inkjet Printer





OPEN UP!

Introduction of new entry-model flatbed printer expanding the possibilities of printing business.













High-performance entry-level model

Developed using Mimaki engineering knowhow and technology, the JFX200-2513 is an entry-level model printer that nevertheless equipped with all the necessary performance, product quality, ease of use, and environmental friendliness required of a flatbed printer.







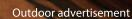




Printing onto media up to 50 mm (1.97 in.) thick, high weather and friction resistance, printing onto media with special shapes... The JFX200-2513 produces unparalleled results all in high definition. Works to expand customer business by accommodating a wide variety of needs and requirements.











Perfect size for installation and usage

Can be used to print 4×8 panel boards* that are commonly used in the marketplace. Comes in a compact size for easy installation and provides excellent user-friendliness even with such high functionality.

*1,220mm×2,440mm




Vacuum unit/suction valve

The vacuum can be turned ON/OFF quite easily and quickly from the control panel. The control panel can also be used to control two separate partitions in the X-direction of the suction area. The suction valve on the front of the printer enables the area to be controlled rather easily.



JFX200-2513





Ink supply unit

With the newly developed ink supply unit, 1-L bottles of ink can be inserted into the system and used as is. Ink bottles can be inserted quickly and easily from the front of the printer, speeding up the replacement process.



Direct-to-media printing onto thick media

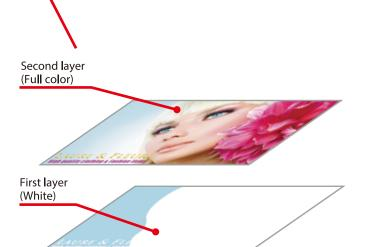
Images can be printed out not only onto regular paper media but also directly onto thick media. Works with media up to 50 mm (1.97 in.) thick to support expansion into a wide variety of print business applications.



Environmentally friendly LED-UV curing unit



The LED-UV curing unit has an exceptionally long life and lower power consumption. With its low heat output, it can be used with print media susceptible to problems with thermal deformation or color changes. Producing very few VOCs and very little odor, it is both environmentally friendly and user-friendly and works well in indoor applications such as restaurants. It also produces no potentially destructive ozone during the printing process, which dramatically lessens any potential load on the environment.



Two-layer print function

Two-layer printing of separate white and full color layers is possible at the same time. A coating of white ink can be applied evenly at high accuracy to really bring rich and vibrant colors to life even more beautifully with transparent print media.